

ALLAN BLOCK LANDSCAPES

Newsletter for the Landscape Professionals

Issue 17





style to work

overall look

and theme

of the project. "We

had used

Allan Block

on several

other proj-

ects and

with the

In their new Centennial, Colorado home, the Brock family faced the challenge of taking their backyard from one big hillside and turning it

and turning it into an exotic retreat that they could enjoy for years to come.

With neighbors sitting much higher all around them, the Brock's needed a way to turn their slopes into more useable space. They also wanted to be able to bring the feel of their favorite place, Cabo San Lucas, to their home in Colorado. They contacted a local contractor, Environmental Designs Inc., who recommended the AB Europa Collection for its functionality and

"We are so happy, we love the way the walls have opened up the space. Now we have Cabo San Lucas right here in our own backyard!"

have always been satisfied with the outcome. It seemed to be exactly what the customer was looking for."

The overall project design incorporated terraced walls to manage the slopes and created seating areas near the pool and outdoor kitchen. Using brightly colored tiles, and natural stones to accent the warm colors of the AB Abbey Blend walls, their exotic feel came to life.

In order to get started on the project, the contractor had to address the biggest challenge on the site, little to no access. After surveying the area and identifying the lot lines, it became apparent that they would need to get approval to get into the site. The

surrounding neighbors were contacted and with their cooperation, the contractor was able to access the site from the adjoining properties. Having easier access to the site made short work of the construction process and the Brock family's retreat, walls, pool and seating areas took just a little over 6 months to complete.

Mr. & Mrs. Brock couldn't be more pleased with the way their yard has turned out, "We are so happy, we love the way the walls have opened up the space. Now we have Cabo San Lucas right here in our own backyard!"



The Brock's - homeowners

Check Out Allan Block's #1 Re

The allanblock.com website is packed full of everything you need to plan, design and build with Allan Block products. From our retaining wall collections to our patio wall product as well as our AB Fence System, which is a great product for screening and sound barrier applications, you can find a solution to make your site more usable.

The site is conveniently separated into four main customer categories that lists the popular topics for each category first:

- Homeowners
- Residential Contractors
- Commercial Contractors
- Engineers, Architects and Building Officials

With over 600 pages of information available at your fingertips, we know you will be able to find what you need quickly.





Photos and Installation Videos


Easily navigate through our vast selection of project photos for each of our products. Broken down into popular applications, you can page through and see several photos that will give you great ideas of what you can do with Allan Block.

We also have a full library of installation videos available to see how to plan, design and build your next Allan Block project. Quickly learn how to build the correct way to shorten installation time and costs, and have an installation that will last a lifetime.

Installation

Also available at *allanblock.com* or in print format is our complete installation guide for Landscape Walls. This piece covers everything you need from getting started to numerous types of finishing options for your project. Quickly see how to build straight, curved or terraced walls, step ups and downs, lighting, water applications, reinforcement and much, much more. *Also available in Spanish.*

Once you have the basics of installation mastered, you can then download and use our estimating tool to determine the necessary materials you will need to complete your project. By entering in the specification of the project you can print out a complete material list that includes your block quantities, base and wall rock, geogrid, capstone, drain pipe and adhesive that will be needed.



source - allanblock.com

ALLAN

AB Products

Allan Block has several product lines to choose from to help you complete your projects. Our retaining wall collections have products designed for building small garden walls to larger landscape walls that can give a residential project a stunning makeover. We even have products available to help you build very large commercial projects.

Our **AB Courtyard Collection** can be used as a finishing touch to your retaining wall projects or used alone as an accent to your customers landscape. This 2-sided freestanding patio wall type product stacks up quickly and easily with little labor investment but with loads of curb appeal to the customer.

The AB Fence System is another maintenance free product that works well for screening or sound barriers. By adding decorative railing, lighting or patterns to the panels it is a beautiful option in place of wood fencing around your customers property.

Where To Buy/Colors/Availability

Now that you have browsed the site, check out the Where To Buy section to see exactly what products are available from your local dealer as well as what colors they come in.

AB Retaining Walls

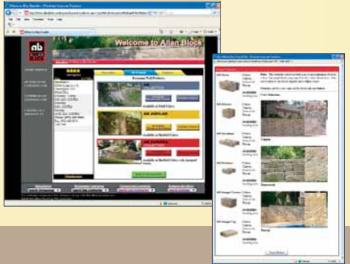


AB Fence Systems



AB Courtyard Walls





Training and Certification

The Allan Block Contractor Certification Program is designed to give you and your staff the proper training and tools to ensure top quality retaining walls are built. As a leader in the industry, Allan Block Corporation has developed these tools and training programs to help contractors get the knowledge and the resources they need.

With the help of our vast network of trained Allan Block Representatives, thousands of professionals have already taken advantage of our installation training, technical support, and the many tools we have available to help them plan, design and build with Allan Block products.

Once you have become a Certified AB Contractor, you are then eligible for some AB Rewards just for building with the Allan Block products.

To find out more about upcoming training or the AB Rewards, visit *allanblock.com* or contact your local AB Representative today.



Tips for Estimating Materials for Commercial Jobs

There are numerous ways to ensure your retaining wall project is successful. One of the most important is having the proper quantity of materials delivered to the jobsite. Accurately estimating the materials for your project is not always easy, especially when you have to consider different wall lengths and heights, the multiple block types and patterns, changing elevations, geogrid types and lengths and the amount of rock in the base and behind the wall. Here are a few tips to help:



- 1. It is crucial to have an understanding of how Allan Block retaining walls are installed prior to estimating a project.
- 2. Always make a site visit. This is the only way to know if the design and plan for the project accommodates the site conditions. You will also need to look at where you are going to stage your materials and maintain access to the site.
- 3. Develop a procedure to calculate your quantities and be consistent. Allan Block has created estimating tools to assist with this.
- 4. Double check your estimate. Use your experience and knowledge to evaluate your estimate. You should have a rough idea of what the quantities are before you obtain your results from any estimating tool.

Check out our latest tool. Easily estimate materials for walls over 6 ft. (1.8 m) in height!

The Allan Block Commercial Wall Estimating Tool makes it quick and easy to determine the amount of materials you will need for projects over 6 ft. (1.8 m) in height. This Microsoft Excel based estimating tool can be downloaded from allanblock.com to make estimating on your next project quick and easy!

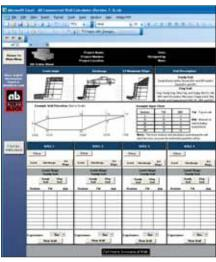
- Estimate projects that use one block shape or multiple shapes when building patterned walls.
- Design up to 4 walls on a project with varying heights and conditions at the same time.
- Inputting site and soil conditions of the project will estimate the grid quantities that are needed.
- Customize the tool by adding in labor and exact material costs to get an accurate cost of the project for help in bidding.

If your project is a simple residential wall 6 ft. (1.8 m) in height or less, we also have a quick and easy estimating tool similar to this commercial tool.

Start using tools today to make estimating quick and easy!

Download them from allanblock.com





Benefit from Allan Block Training

In 3 simple steps, learn the benefits and how easy it is to work with Allan Block. Then you can build beautiful projects to promote to potential customers.





Step 1 -

To become a Level 1 Certified AB Contractor, you must attend an Allan Block Contractor Certification Training Course. This course covers the following topics:

- The advantages of the Allan Block product line
- How Allan Block products work
- Basic principals of wall design
- · How Allan Block and geogrid reinforcement work together
- Basic design methodology
- · Why walls fail
- AB Walls 2007 software outputs and wall estimating tools
- Proper methods for constructing an Allan Block wall.
- Complete a written test on building walls with AB products.
- Participation in a hands-on workshop to learn some of the finer points of wall installation.

Step 2 -

Once Step 1 has been completed, the next step is for you to build an Allan Block wall that has a minimum height of 3 ft (0.9 m) and is a minimum of 300 units (full size or equivalent).

Step 3 -

On completion of your wall project, notify your local AB Sales Rep. so that they can submit the appropriate paperwork to Allan Block Corp. to receive your Allan Block Certified Wall Installer Certificate and rewards.

Ask your local AB Sales Rep. how to qualify as an Experienced or Master Wall Builder.

Get free rewards/gifts for building with Allan Block!



For more information visit our website at allanblock.com



To receive this *Landscape Lifestyles* newsletter by e-mail, sign up at allanblock.com.